



TECHNICAL REPORT:

DETERMINATION OF COLOUR CHANGES ON COATED WOOD SAMPLES AFTER NATURAL WEATHERING

Scientific Coordinator

Dr. George Mantanis Professor Email <u>mantanis@teilar.gr</u>

KARDITSA, GREECE (Jan. 2012)

1. INTRODUCTION

This technical report contains the results of natural aging measurements (according to European Norm EN927-3) on wood samples covered with 6 different protective systems.

For the completion of the project the following researchers worked: **Dr. George Mantanis** – Professor, **Dr. Charalampos Lykidis** and **Dr. Dimitrios Birbilis** – Researchers (project at TEI Larissa, Research Committee, Project no. 3775).

2. MATERIALS AND METHODS

For the conduction of the research the European Norm 927-3 was applied. 48 pinewood (*Pinus nigra*) specimens free of infections, cracks, resinous streaks, knots and other defects were prepared. In more detail, the samples had dimensions of 24x7,8x2cm (total surface= $0,05m^2$) and were carefully prepared in order to have a growth ring inclination between 5-45° towards the samples face. The samples were conditioned at constant climate of $\theta=20\pm2^{\circ}C$ and RH= $65\pm5\%$ and were sanded with a mesh 150 sand paper just before coating.

The coatings applied were 5 different Sayerlack and 1 Adler water-based systems for outdoor use. In addition to the above, specimens without any coating and ICP (Internal Comparison Product) specimens according to EN927-3 were also prepared for comparison.

The specimen treatments of the experiment are shown on Table 1.

The Sayerlack coating systems were applied by Sayerlack technicians and all other coatings were carried out by the research team. The preparation of all specimens was carried out in the Laboratory of Wood Technology, Department of Wood and Furniture Design and Technology at Karditsa, Greece.

All unexposed surfaces of the above specimens were covered with a Sayerlack polyurethane sealer type 218/13, 400/00 (2:1) according to the instructions of the Sayerlack technicians. The samples were then conditioned to constant weight at θ =20±2°C and RH=65±5% and weighed in order to determine the coating rate of all coating systems (coating weight/total specimen surface).

Afterwards, the samples were securely placed on a frame (according to EN927-3) located on the ceiling of the department of Wood and Furniture Design and Technology (Fig. 1) and the natural aging of the samples was carried out by exposing them to natural weather conditions for 12 months.

Eight measurements of color and weight were carried out during the natural aging. The measurements were carried out after 0, 16, 55, 82, 115, 152, 219 and 362 weathering days. Prior to every measurement the samples were conditioned in a climate chamber at temperature of $20\pm2^{\circ}$ C and air relative humidity of $65\pm5\%$ for 24-48h in order to minimize implications of water on the specimen color.

Coating Name	Coating System	No of specimens
Sayerlack 1	AM303/89 AM603/91 AZ9030/86	6
Sayerlack 2	AM549/51 AZ2131/85	6
Sayerlack 3	AM549/51 AM475/00 AZ9730/85	6
Sayerlack 4	AM508/00 AM610/00 AZ8130/00	6
Sayerlack 5	AM508/07 AM490/00 AZ3230/85	6
Adler Ligno	57960 Aquawood Ligno+ Base 59110 Aquawood Ligno+ Sealer 59111 Aquawood Ligno+ Top	6
blank	none	6
ICP (Internal Comparison Product)	Sayerlack polyurethane sealer 218/13, 400/00 2:1	6

Table 1: Coating systems used in the research

Subsequently, all specimens were weighed and used for the determination of the color coordinates and other surface changes such as checks, mould growth or other macroscopically detected changes. The determination of the color coordinates was carried out using a Lovibond® CAM-System 500 camera-based imaging colorimeter (Fig. 2).

Color determination was carried out on the whole exposed surface of the specimens. Applying the CIELAB color system, the color parameters L* (Lightness), a* (redness) and b* (yellowness) were determined. For each of the specimens and for each weathering sub-period the total color changes (ΔE^*) were calculated using the following equation:

$$\Delta E^* = [(\Delta L^*)^2 + (\Delta a^*)^2 + (\Delta b^*)^2]^{1/2}$$

Where:

 ΔL^* , Δa^* and Δb^* : The changes of the color coordinates L*, a* and b*



Figure 1: The samples placed in a frame located on open air (note: other specimens are also placed on the frame)



Figure 2: Lovibond®CAM-System 500

For each coating system a mean value of the parameters L*, a*, b* and ΔE was calculated using the determined measurements.

The relative changes of all color coordinates were also determined using the formula below:

$$Change(\%) = \frac{(value after weathering interval - value prior to weathering interval)}{value prior to weathering interval} \times 100$$

Throughout the weathering period, air temperature and air relative humidity data were collected by a weather station located in the city of Karditsa (<u>http://www.meteokar.gr</u>).

3. RESULTS

3.1 Results prior to weathering

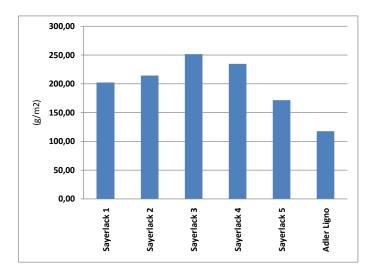
3.1.1 Mass changes

No	Coating type	Specimen	Initial mass (g)	Mass with coating (g)	Coating system mass (g)	Mass per area (g/m2)
		1	226,74	237,51	10,77	215
		2	285,05	292,39	7,34	146
1	Sayerlack	3	284,76	296,29	11,53	230
1	1	4	285,93	296,51	10,58	211
		5	234,85	245,97	11,12	222
		6	220,88	230,31	9,43	188
		1	285,20	296,56	11,36	226
		2	276,40	286,17	9,77	195
2	Sayerlack	3	222,47	233,71	11,24	224
2	2	4	233,26	244,99	11,73	234
		5	288,40	297,72	9,32	186
		6	223,83	234,95	11,12	222
		1	258,94	272,44	13,50	269
		2	216,53	229,05	12,52	250
3	Sayerlack 3	3	296,64	310,63	13,99	279
3		4	208,97	221,05	12,08	241
		5	267,98	279,50	11,52	230
		6	216,30	228,39	12,09	241
		1	226,40	239,89	13,49	269
		2	285,15	295,42	10,27	205
4	Sayerlack	3	266,50	277,81	11,31	225
4	4	4	274,52	286,65	12,13	242
		5	231,61	243,19	11,58	231
		6	223,47	235,37	11,90	237
		1	232,15	240,62	8,47	169
		2	282,13	289,77	7,64	152
5	Sayerlack	3	224,36	236,16	11,80	235
5	5	4	284,01	291,65	7,64	152
		5	214,05	223,00	8,95	178
		6	290,36	297,52	7,16	143
		1	216,71	223,48	6,77	135
		2	279,94	286,22	6,28	125
6	Adler	3	264,05	270,49	6,44	128
6	Ligno	4	237,90	243,46	5,56	111
		5	233,07	238,15	5,08	101
		6	277,13	282,37	5,24	104

Table 2: Coating parameters of all specimens

		Specimen	Initial mass (g)	Mass with coating (g)	Coating mass (g)	Mass per area (g/m2)
		Average	256,37	266,50	10,13	201,92
1	Sayerlack	St. Dev.	31,95	31,72	1,54	30,66
1	1	Max	285,93	296,51	11,53	229,86
		Min	220,88	230,31	7,34	146,33
		Average	254,93	265,68	10,76	214,45
2	Sayerlack	St. Dev.	31,58	30,97	0,97	19,36
4	2	Max	288,40	297,72	11,73	233,85
		Min	222,47	233,71	9,32	185,81
		Average	244,23	256,84	12,62	251,53
3	Sayerlack 3	St. Dev.	35,55	36,09	0,94	18,79
3		Max	296,64	310,63	13,99	278,91
		Min	208,97	221,05	11,52	229,67
		Average	251,28	263,06	11,78	234,85
4	Sayerlack	St. Dev.	27,20	26,53	1,06	21,10
4	4	Max	285,15	295,42	13,49	268,94
		Min	223,47	235,37	10,27	204,74
		Average	254,51	263,12	8,61	171,65
5	Sayerlack	St. Dev.	34,54	33,32	1,69	33,71
5	5	Max	290,36	297,52	11,80	235,25
		Min	214,05	223,00	7,16	142,74
		Average	251,47	257,36	5,90	117,52
6	Adler	St. Dev.	25,92	25,85	0,70	13,86
U	Ligno	Max	279,94	286,22	6,77	134,97
		Min	216,71	223,48	5,08	101,28

Table 3: Descriptive statistics of coating parameters



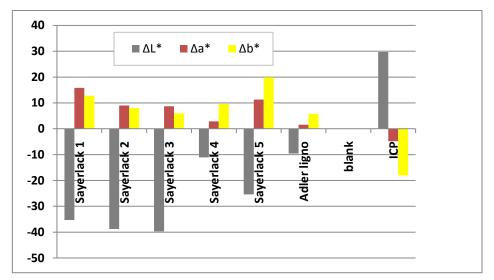
Graph 1: Coating system rates for the coating systems applied in this research

From Table 3 and Graph 1 it can be concluded that coating rate of ingo specimens was less (by almost 50%) than all Sayerlack ones.

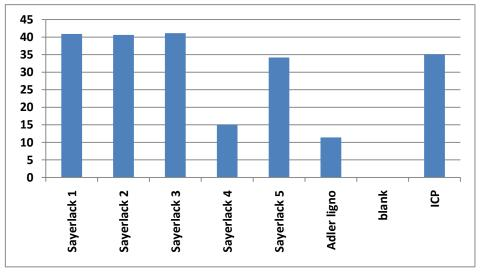
3.1.2 Color changes

		ΔL*	Δa*	Δb*	ΔΕ*
1	Sayerlack 1	-35,3	15,8	12,8	40,9
2	Sayerlack 2	-38,8	9,0	8,0	40,6
3	Sayerlack 3	-39,7	8,7	6,0	41,1
4	Sayerlack 4	-11,1	2,9	9,6	15,0
5	Sayerlack 5	-25,4	11,3	19,9	34,2
6	Adler ligno	-9,6	1,6	5,8	11,4
7	blank	0,0	0,0	0,0	0,0
8	ICP	29,7	-4,8	-18,1	35,1

Table 4: Color changes occurred due to the coating of the specimens (prior to weathering)



Graph 2: Changes of individual color coordinates due to the coating of the specimens (prior to weathering)



Graph 3: Total color changes (ΔE^* values) occurred due to the coating of the specimens (prior to weathering)

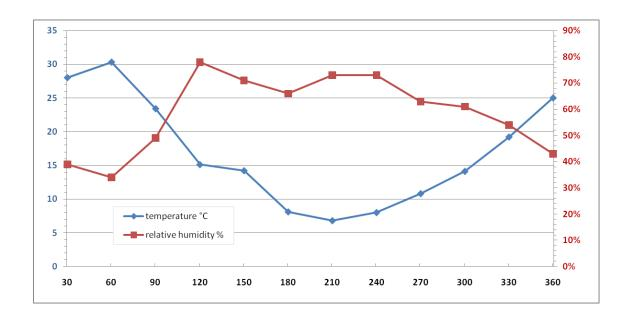
From *Table 4*, *Graph 2* and *Graph 3* it can be concluded that Adler ingo coating resulted to milder color changes of the specimens. Among Sayerlack coated specimens, Sayerlack 1-2-3 coating systems resulted to the largest color changes of the specimens.

3.2 Results after natural weathering

3.2.1 Weather changes

Weathering Month	Month	Month Mean Temperature (°C)	
1	July 2010	28,0	39
2	August 2010	30,3	34
3	September 2010	23,4	49
4	October 2010	15,1	78
5	November 2010	14,2	71
6	December 2010	8,1	66
7	January 2011	6,8	73
8	February-11	8,0	73
9	March 2011	10,8	63
10	April 2011	14,1	61
11	May 2011	19,2	54
12	June 2011	25,0	43

Table 5: Measured weather parameters during weathering

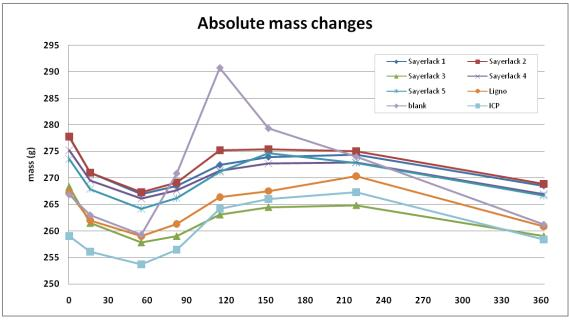


Graph 4: Weather parameters: mean temperature (blue line) and mean relative humidity (red line) corresponding to the days among measurements

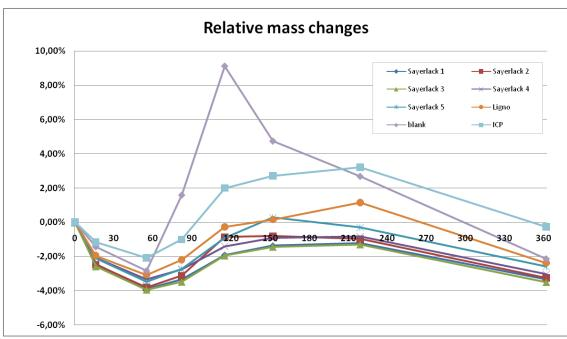
3.2.2 Mass changes

Weat	Weathering duration (days)		16-55	55-82	82-115	115-152	152-219	219-362
1	Sayerlack 1	-2,45%	-3,90%	-3,34%	-1,92%	-1,37%	-1,23%	-3,34%
2	Sayerlack 2	-2,48%	-3,80%	-3,12%	-0,86%	-0,81%	-0,98%	-3,25%
3	Sayerlack 3	-2,58%	-3,94%	-3,48%	-1,94%	-1,43%	-1,30%	-3,49%
4	Sayerlack 4	-2,09%	-3,33%	-2,75%	-1,40%	-0,91%	-0,83%	-3,03%
5	Sayerlack 5	-2,10%	-3,46%	-2,72%	-0,91%	0,28%	-0,30%	-2,58%
6	Adler ligno	-1,95%	-3,07%	-2,19%	-0,28%	0,15%	1,14%	-2,39%
7	blank	-1,43%	-2,83%	1,59%	9,12%	4,74%	2,68%	-2,14%
8	ICP	-1,16%	-2,09%	-1,01%	2,00%	2,71%	3,22%	-0,28%

Table 6: Relative (%) mass changes of the specimens throughout the weathering.

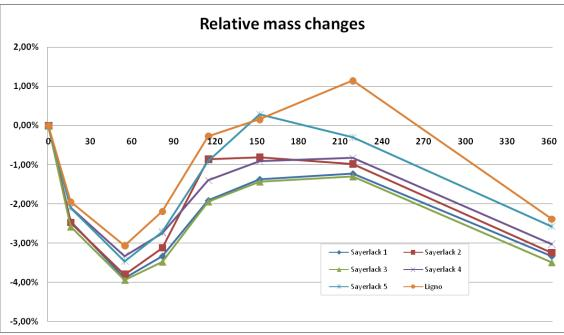


Graph 5: Absolute mass changes of all specimens throughout weathering



Graph 6: Relative mass changes of all specimens throughout weathering

From Table 6 and *Graph 6* it is obvious that the coating systems tested showed significant improvement (e.g. lower mass changes) of the specimen, probably due to the efficient insulation of them compared to the uncoated ones. With respect to the same property, Ligno and Sayerlack coated specimens followed uniform lines of (lower than blank and ICP samples) changes. This effect can also be clearly observed in Table 8.



Graph 7: Relative mass changes of the coated specimens throughout weathering

Graph 7 shows that Sayerlack covered specimens presented slightly higher specimen mass changes compared to Ligno covered ones. Among Sayerlack covered specimens,

the highest mass changes were observed for Sayerlack 3 and Sayerlack 1 covered ones. On the other hand, the lowest mass changes were reported for Sayerlack 5 and Sayerlack 2 coating systems.

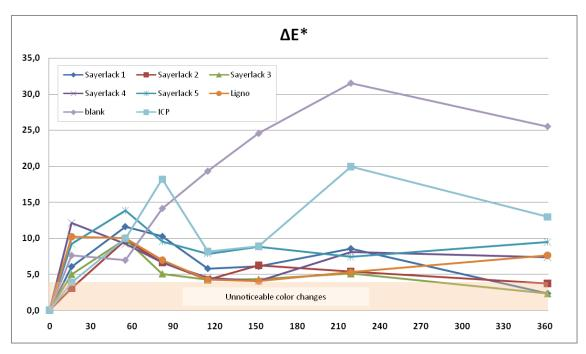
3.2.3 Colour changes

Weath	nering	g days	0	16	55	82	115	152	219	362
	1	Sayerlack 1	39,60	43,00	44,43	38,52	40,53	39,93	33,92	38,63
	2	Sayerlack 2	35,77	38,47	41,85	35,22	35,77	35,70	32,73	37,03
	3	Sayerlack 3	34,17	38,87	41,92	34,88	36,57	35,80	32,08	35,20
L*	4	Sayerlack 4	62,82	72,53	67,67	62,03	66,37	64,77	56,73	61,12
\mathbf{L}^{*}	5	Sayerlack 5	49,00	58,02	56,08	47,78	53,43	52,27	47,40	51,85
	6	Adler ligno	65,03	73,72	72,42	61,38	68,28	67,45	61,90	68,03
	7	blank	65,50	67,58	59,67	51,88	48,50	45,45	38,23	44,84
	8	ICP	95,22	93,10	86,62	77,32	88,33	86,95	75,77	89,39
	1	Sayerlack 1	18,68	15,43	11,88	12,80	15,67	15,70	16,87	18,18
	2	Sayerlack 2	11,67	10,60	8,63	9,52	11,52	11,12	13,22	11,36
	3	Sayerlack 3	11,27	9,93	8,77	9,93	10,60	10,47	13,72	11,38
a*	4	Sayerlack 4	5,37	2,72	3,23	3,90	3,92	4,70	5,90	8,90
a	5	Sayerlack 5	13,57	13,70	11,13	7,60	16,08	14,78	14,38	19,88
	6	Adler ligno	4,43	2,23	2,60	3,50	4,03	4,30	4,97	7,68
	7	blank	3,25	5,10	6,57	5,63	4,17	1,70	3,27	-2,59
	8	ICP	-1,26	1,33	0,80	0,53	-0,13	-0,80	1,07	0,04
	1	Sayerlack 1	31,25	27,82	23,28	23,13	26,82	26,13	25,63	29,99
	2	Sayerlack 2	23,52	22,87	16,72	17,63	19,47	17,38	20,13	20,35
	3	Sayerlack 3	22,35	21,47	16,98	18,43	19,22	18,93	19,07	21,76
b*	4	Sayerlack 4	25,62	18,93	18,28	19,73	23,78	22,23	20,67	31,73
	5	Sayerlack 5	35,70	34,50	24,32	28,88	30,58	27,70	29,00	41,73
	6	Adler ligno	20,93	16,22	14,63	15,55	21,83	17,90	17,88	27,06
	7	blank	20,27	27,30	19,08	17,90	11,25	6,30	4,70	6,70
	8	ICP	2,20	0,27	6,70	4,70	6,17	5,23	5,90	13,70

Table 7: Mean values of the determined colour coordinates

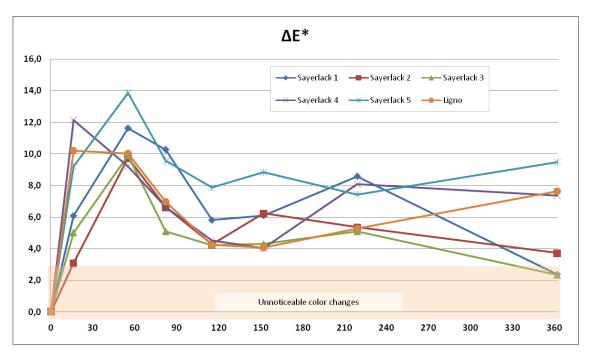
Weathering	inter	vals (davs)	0-16	16-55	55-82	82-115	115-152	152-219	219-362
	1	Sayerlack 1	8,66%	12,30%	-2,67%	2,45%	0,89%	-14,34%	-2,40%
ΔL*	2	Sayerlack 2	7,55%	17,03%	-1,57%	0,01%	-0,17%	-8,44%	3,59%
	3	Sayerlack 3	13,89%	22,81%	2,29%	7,15%	4,96%	-5,91%	3,22%
	4	Sayerlack 4	15,50%	7,76%	-1,22%	5,69%	3,12%	-9,60%	-2,67%
	5	Sayerlack 5	18,42%	14,42%	-2,44%	9,06%	6,68%	-3,31%	5,83%
	6	Adler ligno	13,37%	11,38%	-5,60%	5,01%	3,74%	-4,75%	4,63%
	7	blank	19,18%	15,39%	-1,37%	8,09%	6,28%	-7,81%	7,05%
	8	ICP	16,13%	9,70%	-3,14%	7,57%	4,96%	-13,46%	5,16%
	1	Sayerlack 1	19,38%	11,90%	-2,16%	-10,12%	-12,00%	-22,92%	-11,89%
	2	Sayerlack 2	3,19%	-8,90%	-20,80%	-25,99%	-30,63%	-41,67%	-31,55%
	3	Sayerlack 3	-2,23%	-9,04%	-18,81%	-7,24%	-8,69%	-20,43%	-6,13%
	4	Sayerlack 4	-17,08%	-36,52%	-31,20%	-16,13%	-15,66%	-9,54%	-2,54%
∆a*	5	Sayerlack 5	-8,97%	-25,89%	-18,57%	-1,05%	-4,66%	13,26%	-2,45%
	6	Adler ligno	-11,72%	-21,58%	-11,48%	-5,85%	-6,78%	21,79%	1,10%
	7	blank	-48,81%	-38,99%	-26,99%	-26,66%	-12,36%	10,10%	66,61%
	8	ICP	1,15%	-17,79%	-43,50%	18,85%	8,96%	5,98%	46,89%
	1	Sayerlack 1	-49,15%	-39,57%	-19,76%	-7,13%	-1,91%	10,94%	75,29%
	2	Sayerlack 2	-20,88%	-41,03%	-21,50%	-3,63%	-6,63%	-0,10%	11,18%
	3	Sayerlack 3	-40,81%	-29,93%	-16,21%	14,38%	1,73%	16,16%	50,12%
	4	Sayerlack 4	-57,08%	-33,66%	-16,53%	-53,22%	-74,19%	-43,42%	-101,83%
Δb*	5	Sayerlack 5	57,35%	113,78%	85,25%	35,95%	-43,26%	9,65%	-191,52%
	6	Adler ligno	-205,66%	-164,08%	-140,37%	-89,73%	-36,28%	-185,12%	-103,10%
	7	blank	-10,94%	-25,53%	-26,08%	-14,12%	-16,41%	-17,99%	-4,03%
	8	ICP	-2,70%	-28,97%	-25,10%	-17,21%	-26,08%	-14,28%	-13,34%
	1	Sayerlack 1	-3,90%	-24,01%	-17,57%	-14,13%	-15,34%	-14,59%	-2,50%
	2	Sayerlack 2	-26,18%	-28,59%	-23,00%	-7,10%	-13,14%	-19,30%	23,96%
	3	Sayerlack 3	-3,33%	-31,87%	-19,12%	-14,17%	-22,34%	-18,68%	16,87%
ΔE*	4	Sayerlack 4	-22,44%	-30,06%	-25,69%	4,28%	-14,45%	-14,39%	29,36%
	5	Sayerlack 5	0,02%	-25,14%	-35,19%	0,17%	-14,68%	-26,62%	9,59%
	6	Adler ligno	-2,47%	-21,47%	-32,80%	-0,72%	-20,70%	-27,87%	13,27%
	7	blank	-7,50%	-34,04%	-32,92%	-40,00%	-53,20%	-55,77%	-48,04%
	8	ІСР	34,92%	-5,80%	-11,67%	-44,49%	-69,02%	-76,70%	-66,74%

 Table 8: Mean values of the determined individual color coordinate changes and total color changes of the specimens throughout weathering



Graph 8: Total color changes (ΔE^* value) of the specimens throughout weathering

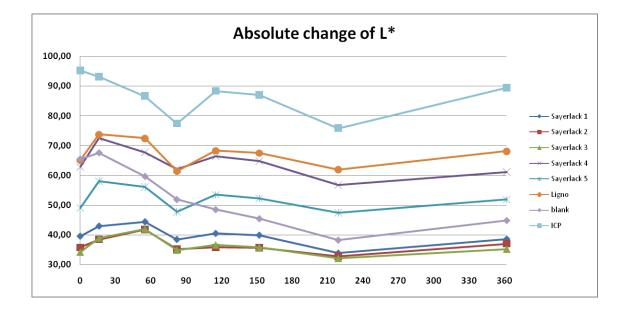
Graph 8 shows that uncovered specimens (as expected) showed the highest ΔE^* values with severe changes occurring throughout the first 7 weathering months and milder changes throughout the rest of the 12 month weathering period. On the contrary, all specimens coated with protective systems showed significant lower total color changes compared to non covered ones.



Graph 9: Total color changes (ΔE^* value) of the coated specimens throughout weathering

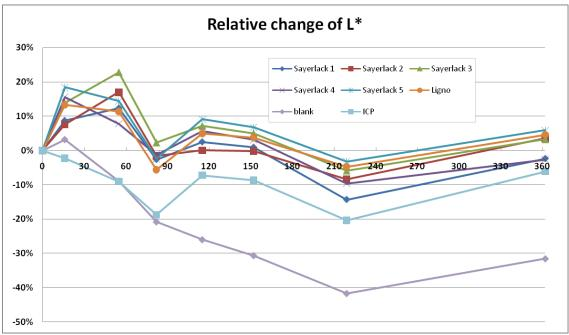
Graph 9 shows that all covered specimens showed severe total color changes throughout the first 2 months of weathering. After the first 2 months a recovery of the changes occurred. After a total of 12 weathering months Sayerlack 1 and Sayerlack 3 specimens did not show noticeable total color changes compared to their initial state. On the contrary, Adler ingo, Sayerlack 4 and Sayerlack 5 showed noticeable color changes compared to their initial state.

Comparing Adler ingo and Sayerlack 3 specimens leads to the conclusion that for the first 2 months of exposure there are similar ΔE^* reported while Adler ingo showed much more quicker response. For the next 5 months the behavior of both coatings seems similar and for the last 5 months Adler ingo presents larger total color changes when Sayerlack 3 shows not noticeable (compared to the initial state) total color changes.



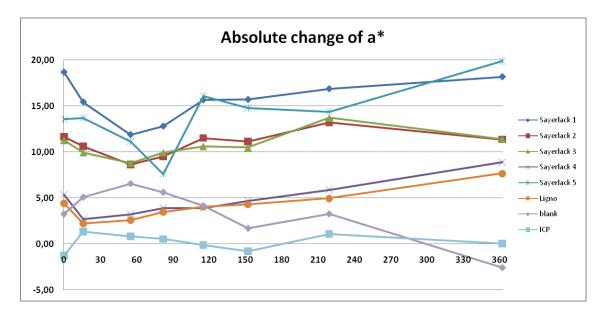
Graph 10: Absolute lightness (L* value) changes of the specimens throughout weathering

From *Graph 10* and *Graph 11* it can be observed that all coated specimens show similar tendencies in terms of lightness values. On the contrary, uncoated specimens showed much different behavior mainly characterized by severe lightness changes. Sayerlack 2 and Sayerlack 3 show similar reaction in terms of Lightness. Sayerlack 1 presents same tendencies but slightly lighter color. Respective changes are shown by Adler ingo and Sayerlack 4 coated specimens.



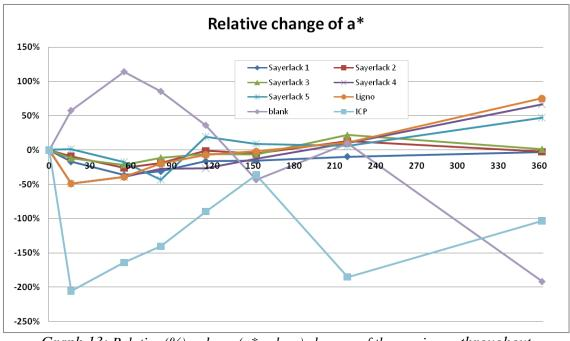
Graph 11: Relative (%) lightness (L* values) changes of the specimens throughout weathering

Graph 10 and *Graph 11* show that the lightness changes occurred during the first half weathering month to uncoated specimens were milder that those of all other coated specimens while the opposites occurred in the rest of the weathering period. Concerning the covered specimens, they showed lightness raise of 10-20% in the first 2 weathering months but all showed a recovery in the next 10 month period.



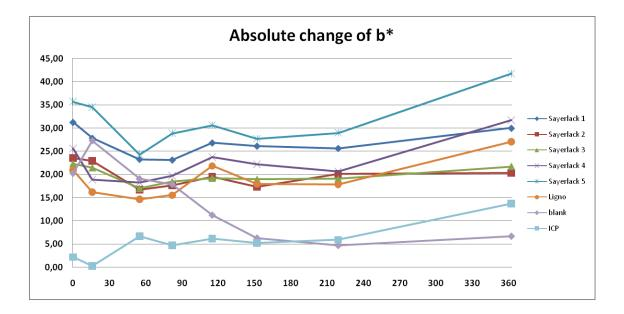
Graph 12: Absolute redness (a* value) changes of the specimens throughout weathering

Graph 12 shows that coated specimens with Sayerlack 1-2-3-5 coating systems showed relatively higher redness changes than the rest of the tested ones. Sayerlack 2 and Sayerlack 3 coatings showed similar behavior. Similar behavior was also reported for Adler ingo and Sayerlack 4 coatings.

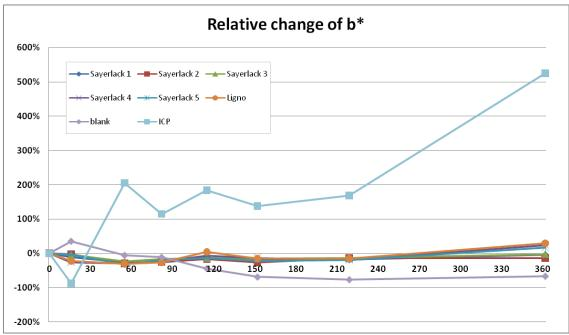


Graph 13: Relative (%) redness (a* values) changes of the specimens throughout weathering

Graph 13 shows that Sayerlack 1-2-3 coated specimens after 12 months of weathering showed almost none final redness changes. On the contrary, after the 12 month weathering period, Adler ingo, Sayerlack 4 and Sayerlack 5 specimens showed an increase of redness by about 50%.

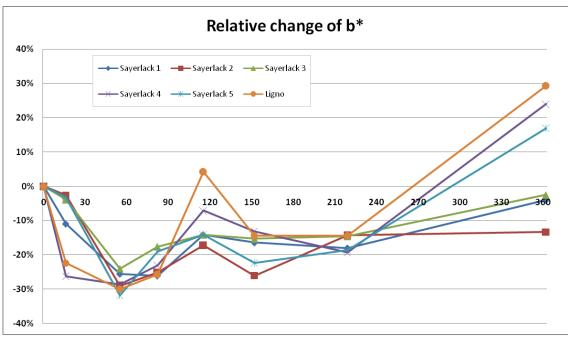


Graph 14: Absolute yellowness (b* value) changes of the specimens throughout weathering



Graph 15: Relative (%) yellowness (b* values) changes of the specimens throughout weathering

Graph 15 shows that the most severe relative b* value changes occurred to ICP and uncoated specimens. The other coated specimens showed milder yellowness changes.



Graph 16: Relative (%) yellowness (b* values) changes of the covered specimens throughout weathering

Concerning the coated specimens, after the first 2 month weathering period there was a yellowness reduction of 20-30% but still positive values (yellow color). The following 2 months (third and fourth weathering months) a recovery of the above changes occurred. Best recovery behavior after a total of 4 weathering months was presented by Sayerlack 4 and Adler ingo specimens. Finally, after 12 weathering months, the best yellowness recovery behavior was reported for Sayerlack 3 and Sayerlack 5 specimens, thus the poorest recovery of same property was reported for Adler ingo specimens.

3.2.4 Macroscopically detected defects

Generally all coated specimens did not show any significant macroscopically detected defects except of the cases shown in the Figures below.




Figure 3: Coating layer delamination occurred to specimen coated with Sayerlack 3 coating system

In *Figure 4* three delamination areas (two limited and one extended) of coating layer occurred for a Sayerlack 3 coating system is shown.



Figure 4: Surface check occurred to specimen coated with Sayerlack 5 coating system



Figure 5: Surface check occurred to specimen coated with Sayerlack 5 coating system

Figure 4 and *Figure 5* show defects observed for two Sayerlack 5 covered specimens. Both of them seem to have occurred due to impact of some article on the specimen surface. Considering the shape of the impact area the above defects could probably be attributed to hail fall.




Figure 6: Black stain occurring on ICP covered specimens

All of the ICP covered specimens showed black stains on all surfaces (exposed and unexposed). Representative examples are shown in *Figure 6*.

----- End -----

Signing this report

Prof. George Mantanis Scientific Coordinator of Research project <u>mantanis@teilar.gr</u> TEI of Larissa, Greece